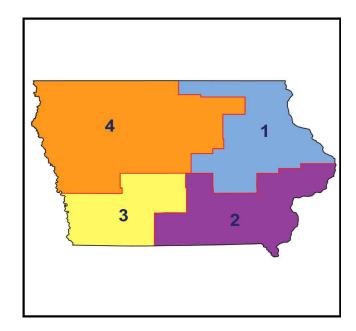


## \$7,941,887.05 8 Submarine Industrial Base Suppliers

The \_\_\_\_\_ submarine industrial base has recieved approximately \_\_\_\_ \$7,941,887.05 \_\_\_ in purchase order awards which provided highly skilled, high-wage manufacturing jobs producing specialized components and materials. These products include:

- Pumps and Fittings
- Specialty Electronics

- Hoses
- Professional Services



Funding listed is the total amount spent or contracted to submarine suppliers over the past five years for major submarine programs. While the maps offer a good representation of the economic impact submarine programs have on communities, it is estimated that thousands of additional lower tier suppliers exist across the U.S. that are not represented.



## 8 Suppliers: \$7,941,887.05

Dist	Company	City	Dist	Company	City
01	Crystal Group, Inc.	Hiawatha	01	TDS Automation, Inc.	Waterloo
01	Viking Pump, Inc.	Cedar Falls	02	Carver Pump Co.	Muscatine
02	Johnson Mfg., Inc.	Princeton	02	Marco Group Intn'l. Opco., LLC	Davenport
04	Keysight Technologies, Inc.	Kimballton	04	World Cal, Inc.	Elk Horn

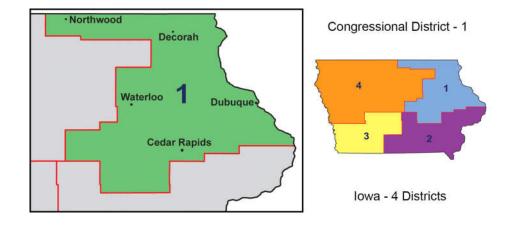


3 Suppliers: \$6,965,282.97

Representative: Abby Finkenauer District: 01

Crystal Group, Inc. Viking Pump, Inc.

**TDS Automation, Inc.** 



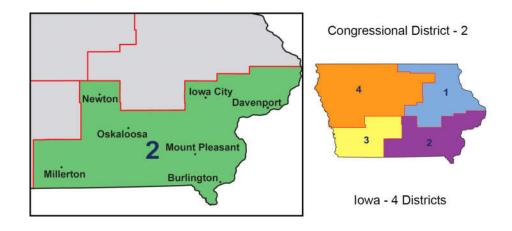


3 Suppliers: \$942,229.52

Representative: David Loebsack District: 02

Carver Pump Co.
Marco Group Intn'l. Opco., LLC

Johnson Mfg., Inc.





2 Suppliers: \$34,374.56

Representative: **Steve King** District: 04

Keysight Technologies, Inc. World Cal, Inc.

